No. of Printed Pages : 5

BAR-024

BACHELOR OF ARCHITECTURE (B.Arch.)

Term-End Examination

00426

June, 2015

BAR-024 : THEORY OF STRUCTURES – III

Time : 3 hours

Maximum Marks: 70

- Note: Question no. 1 is compulsory. Answer any four questions from the remaining. Use of scientific calculator is permitted. All questions carry equal marks.
- 1. Choose the most appropriate options in questions (a) to (g) given below. $7 \times 2 = 14$
 - (a) For a plane structure, the number of equations for static equilibrium is
 - (i) 2
 - (ii) **3**
 - (iii) 4
 - (iv) 6

BAR-024

- (b) Intensity of a UDL, covering full span of a simply supported beam of 10 m length, to produce maximum BM equal to the maximum BM produced by a 100 N, concentrated load applied at the centre of the beam, is
 - (i) 2 N/m
 - (ii) 20 N/m
 - (iii) 10 N/m
 - (iv) 5 N/m
- (c) The point where the mass of an object may be taken to be concentrated is
 - (i) its thickest part
 - (ii) support
 - (iii) hinge
 - (iv) centre of gravity
- (d) Which of the following may be considered as a composite material?
 - (i) Steel
 - (ii) Timber
 - (iii) Stone
 - (iv) Reinforced concrete

BAR-024

- (e) Euler's theory may be applied to
 - (i) Short columns
 - (ii) Pedestals
 - (iii) Long columns
 - (iv) Both long and short columns
- (f) In the case of pure bending in a beam
 - (i) Shear force is constant
 - (ii) Shear force is maximum
 - (iii) Shear force does not change its sign

(iv) Shear force is zero

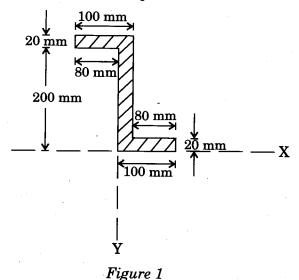
- (g) Buckling load for a column is calculated when the column is
 - (i) in a stable condition
 - (ii) in an unstable condition
 - (iii) in a neutral condition
 - (iv) in a broken or failed condition
- 2. (a) Discuss briefly the advantages of using composite sections in structural members.
 - (b) Write the basic equation of pure bending explaining various terms.

BAR-024

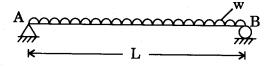
P.T.O.

7

3. Locate the centroid of the area shown in Figure 1 below, with respect to the axes shown. 14



4. (a) Draw SFD and BMD for the beam shown in Figure 2.



7

7

7

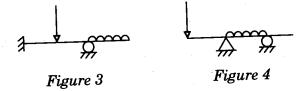
7



- (b) Discuss how end conditions affect the buckling load of a column.
- 5. (a) What do you understand by 'moment of inertia'? Discuss briefly.
 - (b) Write the various steps of 'Method of joints', used for analysing plane trusses.

BAR-024

- 6. (a) What are those factors on which deflection at a point in a beam depends? Discuss briefly.
 - (b) Draw deflected shape for the beam shown in Figure 3 and Figure 4.



7. Write short notes on any *four* of the following topics: $4 \times 3\frac{1}{2} = 14$

5

- (a) Space structures
- (b) Coplanar forces
- (c) Funicular polygon
- (d) Ductility and its advantages
- (e) Types of trusses

500

7